Test Time: 8:30-12:00 hrs.

Page

Academic Testing Center of Chulalongkorn University Chulalongkorn University—Test of Aptitude in Design

Instructions:

1. Before doing the test, write down your information: first/last name, your registration number, test room number, and seat number on the following test package.

On computer answer sheet, use HB or no.2 pencil to fill in your information and the circles that correspond to your registration number and sex. (For questions page no.2 to 16)

On test document, write down your information on the top of all pages from page no.17 to 21.

On separate drawing papers provided (pages no.24-25), write down your information on the top of the pages.

2. There are three parts to this test. All parts will be collected together at the end of the test.

Part I: Spatial Perception & Logical Analysis Multiple choices with 30 items (30 points, 30 minutes)

Answer the questions in the computer answer sheet provided. Use HB or no.2 pencil to fill in the circles of your answers. If you want to change an answer, completely erase your previous mark and fill in the circle of your new choice.

Part II: Generation of Ideas & Design Ability 4 items (40 points, 60 minutes)

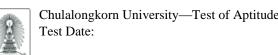
Write down your answers or draw figures/pictures/sketches in the spaces or blocks provided in each item of the test document.

Part III: Drawing and Painting Skill: 2 items (30 points, 90 minutes)

Draw and paint following the given instruction of each item <u>on the separate drawing papers provided</u>.

- 3. All materials provided for the tests are not allowed out of the test room.
- 4. The examinees are not allowed to leave the test room before one and a half hour has passed since the starting time.

This document is Copyright © 2009 of Chulalongkorn University. All Rights Reserved. Reproduction and distribution in whole or in parts in any form or medium are prohibited.



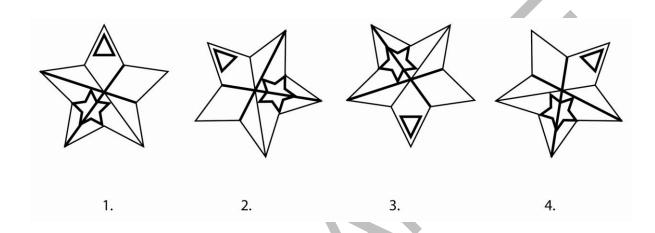
PART I Spatial Perception & Logical Analysis Multiple choices with 30 items (30 points, 30 minutes)

Page

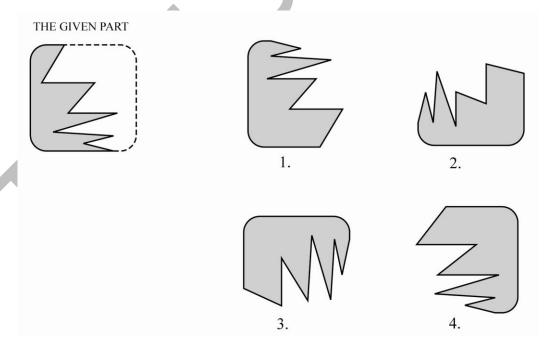
Test Time: 8:30-12:00 hrs.

Matching **Item 1-5**

Which one of the following is **different** from the other three?

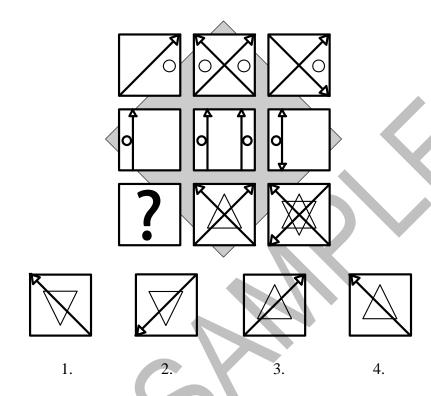


Which one of the four choices below **fits** with the given part?




Logic & Sequence Item 6-10

-- Which one of the four choices below **logically fits** the question mark space?



Quantity Item 11-15

-- How many right triangles are there in the following figure?



1. 12

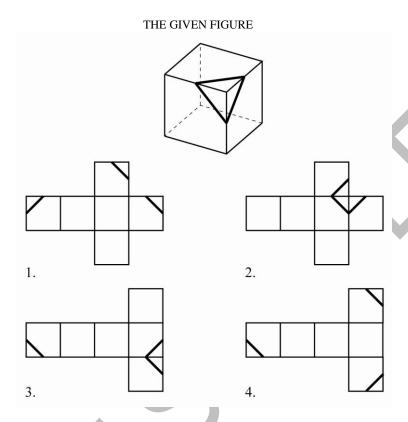
2. 22

3. 26

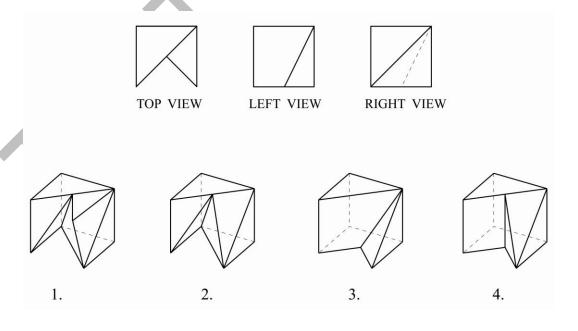
4. 28

2-Dimensional & 3-Dimensional Perception Item 16-25

-- Which one of the four choices below <u>is not</u> the unfolded shape of the given figure?

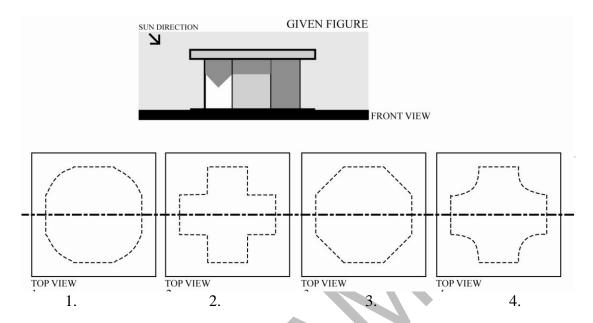


-- Which one of the four choices below has the top, left, and right views above?




Physics & Design Fundamentals Item 26-30

-- Which one of the four choices below is the top view of the given figure?



-- Which one of the four choices below best represents the given structure?



Chulalongkorn University—Test of Aptitude in Design Test Date: First /Last Name:	Test Tin Registration No.:	Page ne: 8:30-12:00 hrs. Rm No

Part II Generation of Ideas & Design Ability 4 items (40 points, 60 minutes)

1. Design 5 varieties of symbols or logos for each place as given.

Create 5 designs having different types, shapes, forms, or patterns.

Draw each design in the boxes provided. (10 points)

Sample: Hospital Logo (5 different designs)

	Sample: Hospital Logo	(5 differen	t designs)	OSPITAL	\mathcal{O}
1.1 Flo	wer Shop: (5 points)	1.2	Gift Shop:	(5 points)	
1		1			•
3		3			
4		4			
5		5			

8	Chulalongkorn University—Test of Aptitude in Design		Page
	Test Date:	Test Time	: 8:30-12:00 hrs.
	First /Last Name:	Registration No.:	Rm No

- **2.** There are two parts. (10 points)
 - 2.1 First, **draw left side view** of the given object. <u>Draw proportionally</u> the straight line and dotted line to represent what elements are in the front and side as shown. (2 points)

THE GIVEN OBJECT



Instruction for Items 2.2-2.3

Then, design 2 different types of **a comfort chair** for selling concert ticket by using this 3-dimensional form as many as you want. Draw 2 different designs in the boxes provided. You <u>can add, subtract, rotate, flip, or insert other elements</u> to create new forms of a good-looking and practical composition.

DESIGN (8 points)

Ŕ	Chulalongkorn University—Test of Aptitude in Design Test Date:	Test Time	Page 8:30-12:00 hrs.
	First /Last Name:		
2.2	DESIGN 1: comfort chair (4 points) (use the give	an object from item 2.1)	
2,2	DESIGN 1. Comot chair (4 points) (use the give	en object from item 2.1)	
2.3	DESIGN 2: comfort chair (4 points) (use the give	en object from item 2.1)	

First /Last Name:	Registration No.:	Rm No
em 3-4: Design From Given Inspiration Design four types of a "clock" using Generate four different designs have the boxes provided. (10 points)	g an image in the given picture as	your inspiration.
the boxes provided. (10 points)		THE GIVEN PICTURE
CLOCK: DESIGN 1	3.2 CLOCK: DESIGN 2	
3 CLOCK: DESIGN 3	3.4 CLOCK: DESIGN 4	

Page

Test Time: 8:30-12:00 hrs.

Chulalongkorn University—Test of Aptitude in Design

Test Date:

8	Chulalongkorn University—Test of Aptitude in Design		Page
	Test Date:	Test Ti	me: 8:30-12:00 hrs.
	First /Last Name:	Registration No.:	Rm No

Part III Drawing and Painting Skill 2 items (30 points, 90 minutes)

1. Do imaginative **line drawings** corresponding to the narrative description below. Then **paint** your drawing on the drawing paper provided (page no...). (15 points, 45 minutes)

Imagine you were in a boat just about taking off a ferry. Some people were getting onto the boat. It is the first time you were going to travel along this river. You looked around and saw rows of houses, buildings and a few factories along both sides of the river. There were some green areas amidst buildings from place to place. In the right bank of the river, not very far, you noticed a beautiful serene temple emerged out of a crowded big tree in a park nearby. The river in front of you went straight for some distance and took a winding turn to the right. At the far end of the river you saw an elegant steel-structure bridge bringing people and cars from one bank to another. A huge ferry boat was passing underneath the bridge. A few boats were following it. You began to smile and imagine how fun and excited you would be along this cruising trip.

(Blank space for sketch)

A.	Chulalongkorn University—Test of Aptitude in Design		Page
	Test Date:	Test Time: 8:30-12:00 h	
740	First /Last Name:	Registration No.:	Rm No
(M-1)			

2. Do a line drawing with shade and shadow of your hand in any position you like on the drawing paper provided (page no....). (15 points, 45 minutes)

(Blank space for sketch)